Discuss and consider action to approve an ordinance on first reading with the caption reading: An ordinance of the City of Pflugerville, Texas, Approving Amended Impact Fees and amending chapter 152, implementation of impact fee, of the code of ordinances for the City of Pflugerville, Texas to update the impact fees



## **Program Development Process**

1 Develop Land Use Assumptions



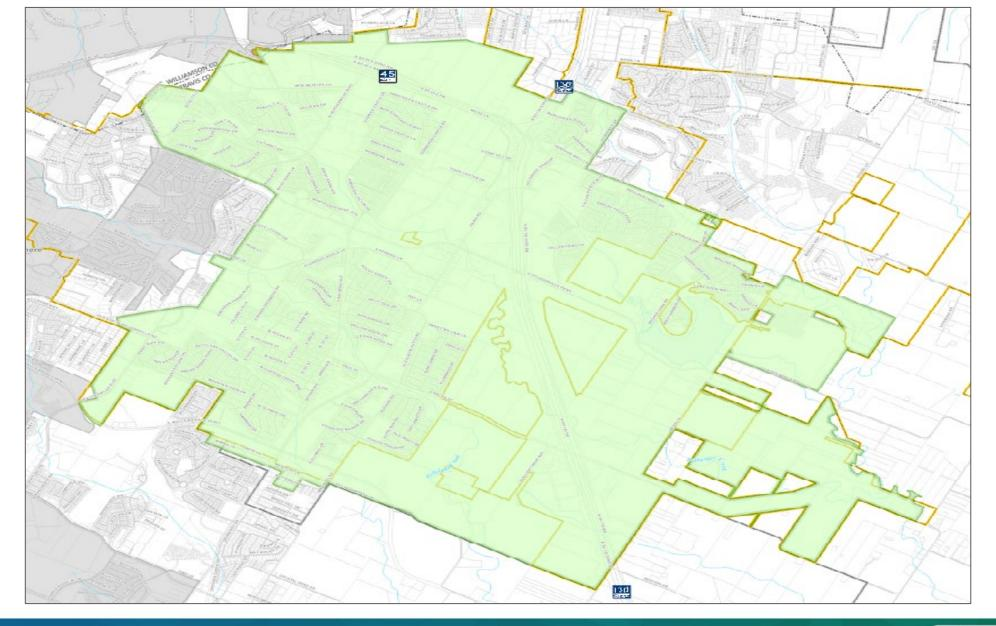
Conduct Impact Fee Calculations/
Prepare Technical Report

4 Public Hearing and Council Consideration

5 Adopt Updated Impact Fee Ordinance

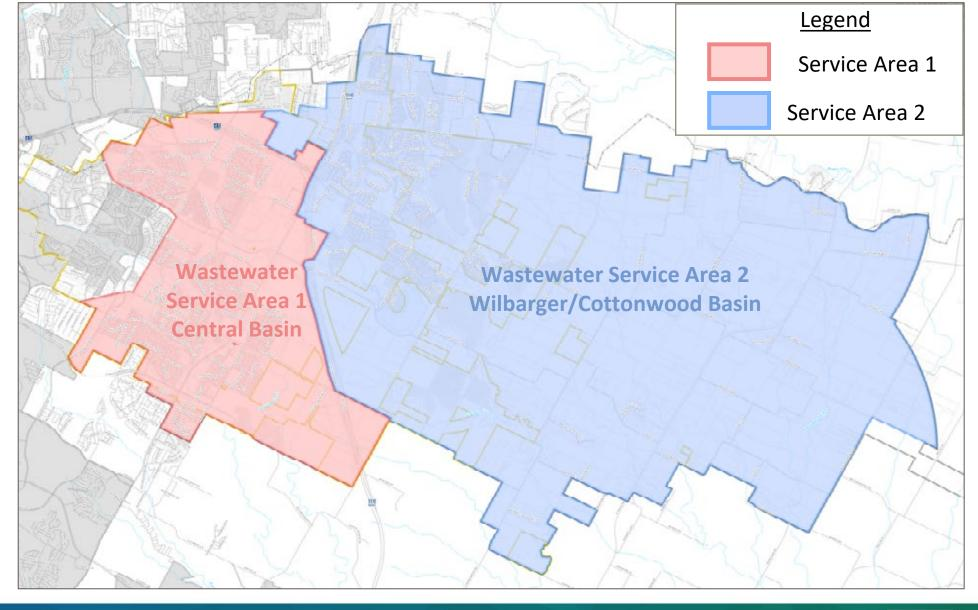


# Water Service Area





## Wastewater Service Areas





# Future Land Use

Employment (5 LUE/ac)
Industrial (3 LUE/ac)

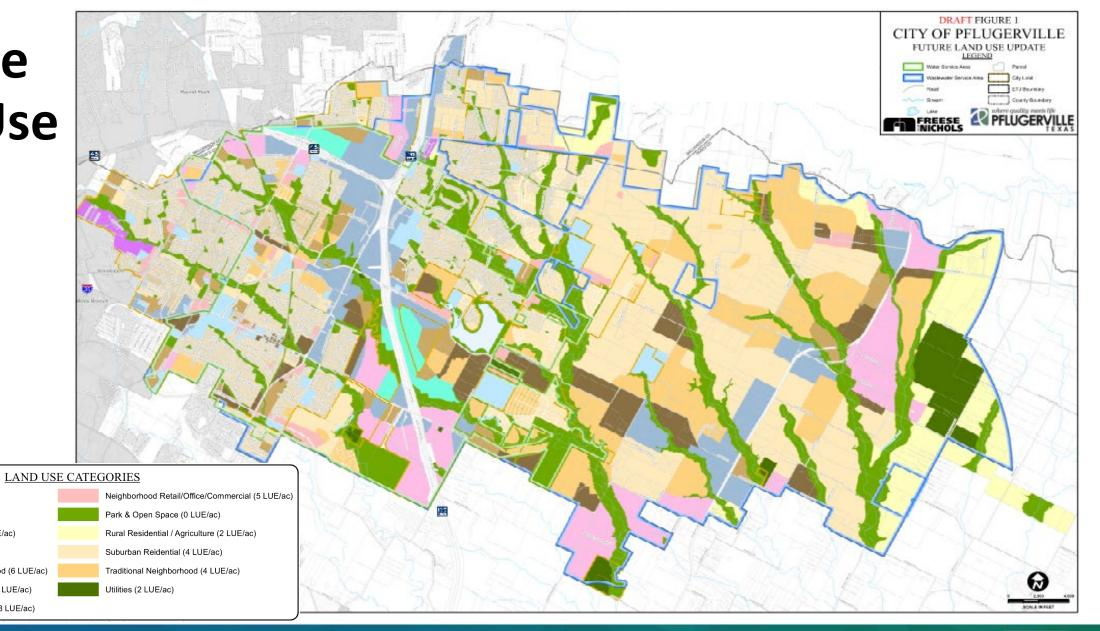
Institutional (2 LUE/ac)

Innovation Centers (16 LUE/ac)

Mixed Density Neighborhood (6 LUE/ac)

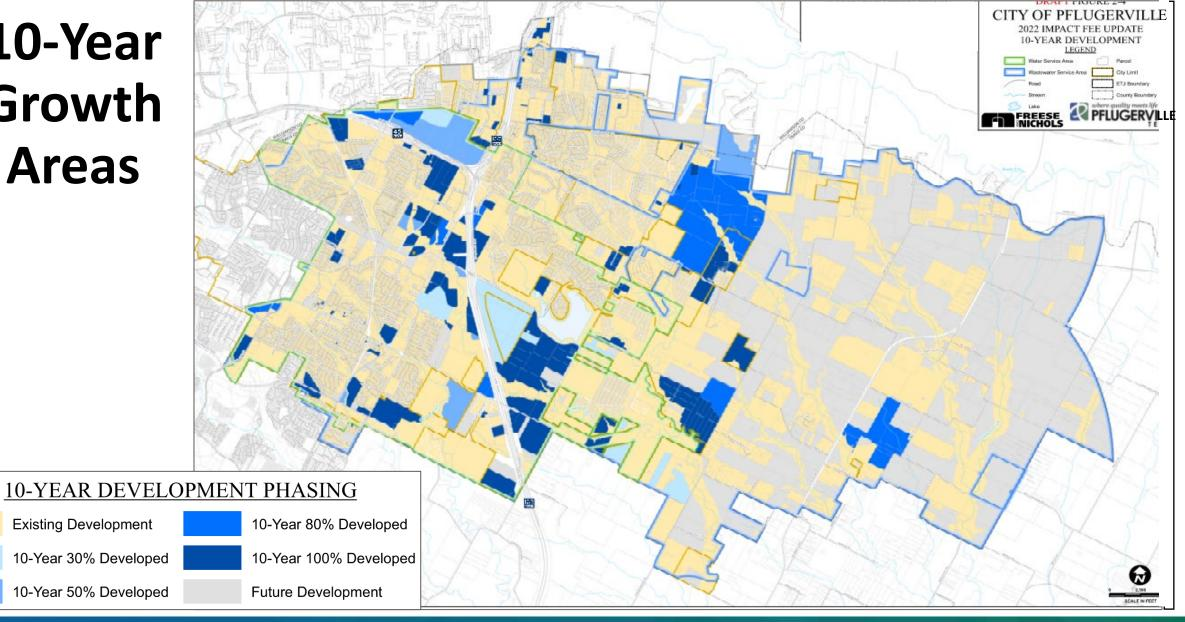
Mixed Use Commercial (10 LUE/ac)

Mixed Use Neighborhood (8 LUE/ac)





# 10-Year Growth **Areas**



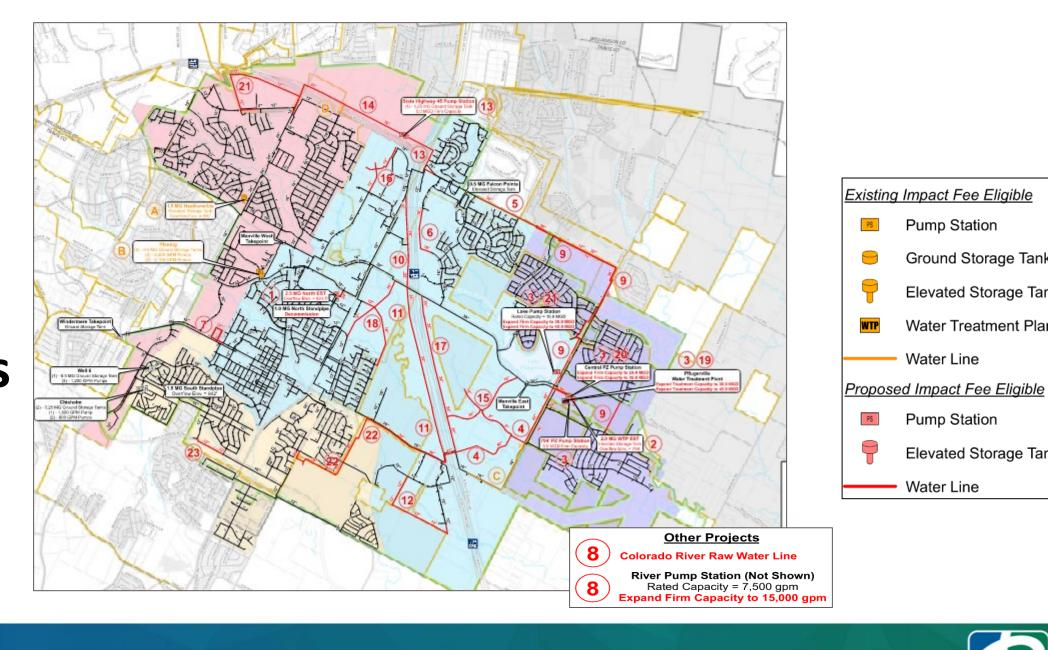


**Existing Development** 

10-Year 30% Developed

10-Year 50% Developed

# Water **Impact** Fee **Capital Projects**





Pump Station

Water Line

Pump Station

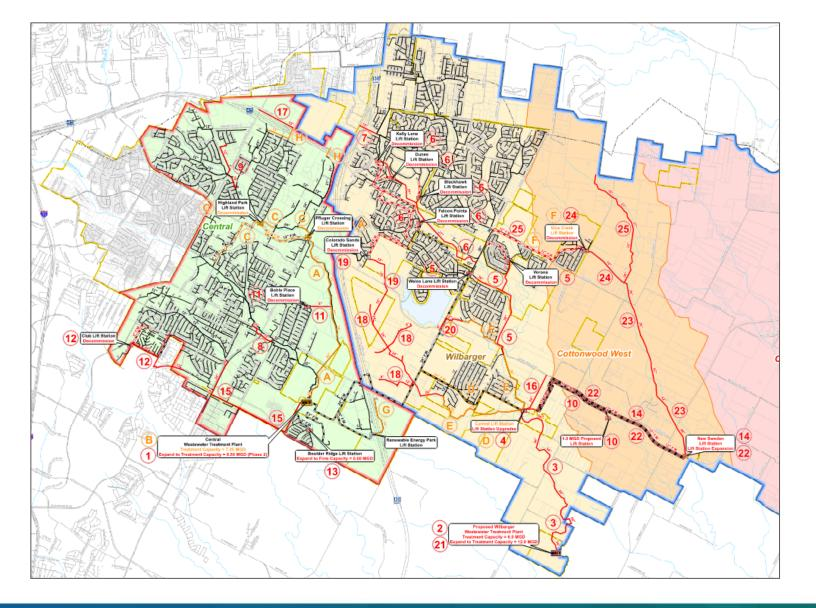
Water Line

**Ground Storage Tank** 

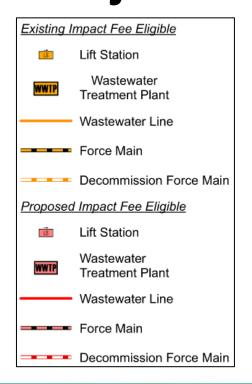
**Elevated Storage Tank** 

Water Treatment Plant

Elevated Storage Tank



# Wastewater Impact Fee Capital Projects





Meter Size	Safe Maximum Operating Capacity (1) (gpm)	Service Unit Equivalent
5/8" Displacement	15	1.0
3/4" Displacement	25	1.7
1" Displacement	40	2.7
1 1/2" Displacement	50	3.3
2" Displacement	100	6.7
3" Compound	320	21.3
4" Compound	500	33.3
4" Combination	700	46.7
6" Compound	1,000	66.7
6" Combination	1,600	106.7
8" Combination	2,800	186.7
10" Combination	4,400	293.3

<sup>(1)</sup> Safe maximum operating capacity is based on AWWA standards C700 and C710, C702, and C703.

# Service Unit Equivalencies (SUE)

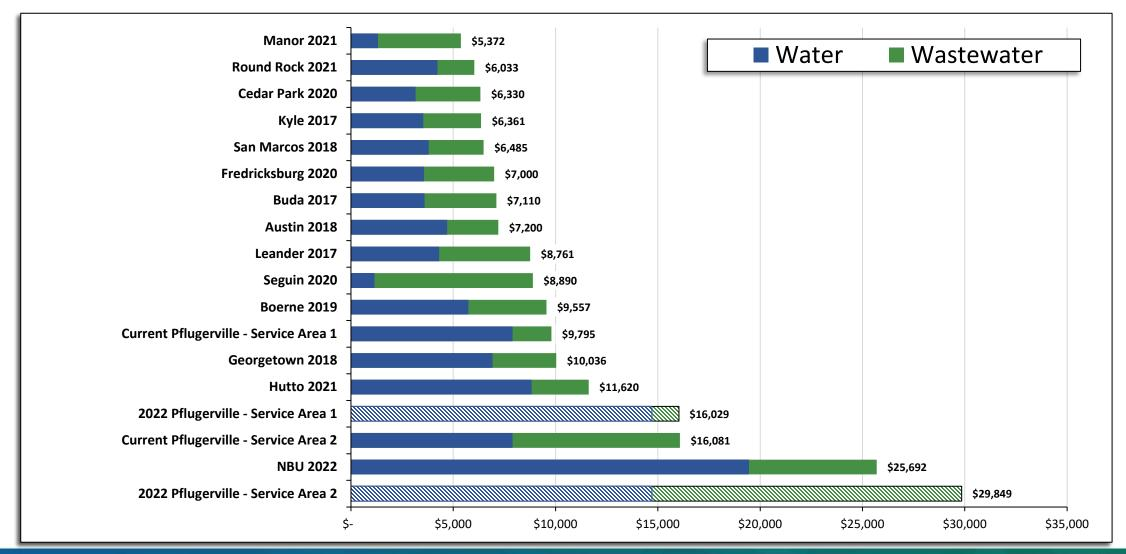


# Maximum Allowable Impact Fee

	Water	Wastewater Service Area 1	Wastewater Service Area 2
Total Eligible Capital Improvement Costs	\$614,292,366	\$114,148,959	\$612,071,764
Recoverable Costs for Impact Fee Planning Period	\$433,934,216	\$24,516,594	\$297,212,141
Financing Costs	\$348,304,315	\$17,503,197	\$230,381,291
Interest Earnings	(\$154,901,578)	(\$7,915,881)	(\$104,166,476)
Credit for Utility Revenue	(\$257,587,007)	(\$12,469,381)	(\$164,214,829)
Total Eligible Impact Fee Costs	\$369,749,946	\$21,634,529	\$259,212,127
Growth in Service Units	25,130	16,433	17,125
Maximum Impact Fee per Service Unit	\$14,713	\$1,316	\$15,136



## **Comparison Cities**





## Schedule

November 7	CIAC Meeting – Impact Fee
November 8	<b>Resolution</b> by City Council establishing Public Hearing date to consider possible adoption of impact fee (PH within 60 days of resolution).
November 11	Publish Notice of Public Hearing on impact fee (at least 30 days before PH; Report made available to public)
December 5	CIAC Meeting - Impact fee
December 5	CIAC recommendation due to City Secretary/Council (at least 5 business days prior to PH)
December 13	<b>Public Hearing</b> on Impact Fee; <b>Ordinance</b> approving impact fee ( <i>adoption within 30 days of PH</i> )
January 10	2 <sup>nd</sup> Reading Ordinance approving Impact Fee





# Recommended Action

Approve an ordinance on first reading with the caption reading: An ordinance of the City of Pflugerville, Texas, Approving Amended Impact Fees and amending chapter 152, implementation of impact fee

