300 UNITS



SHEET INDEX

A0.0 COVER SHEET

A1.0 SITE PLAN

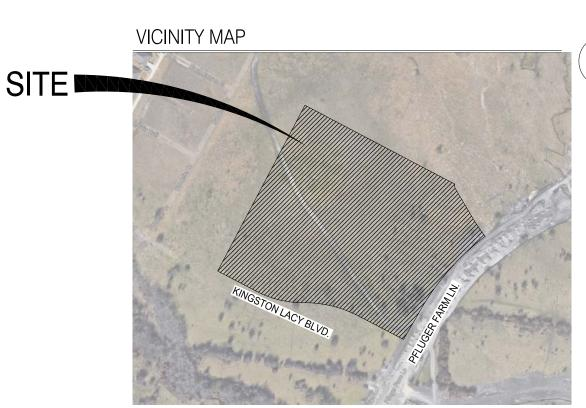
A2.0 BUILDING ELEVATIONS

A3.0 SITE PLAN SECTION

A4.0 EXTERIOR MATERIALS

A5.0 OVERALL LAND PLAN

A6.0 SITE PLAN COLOR RENDER

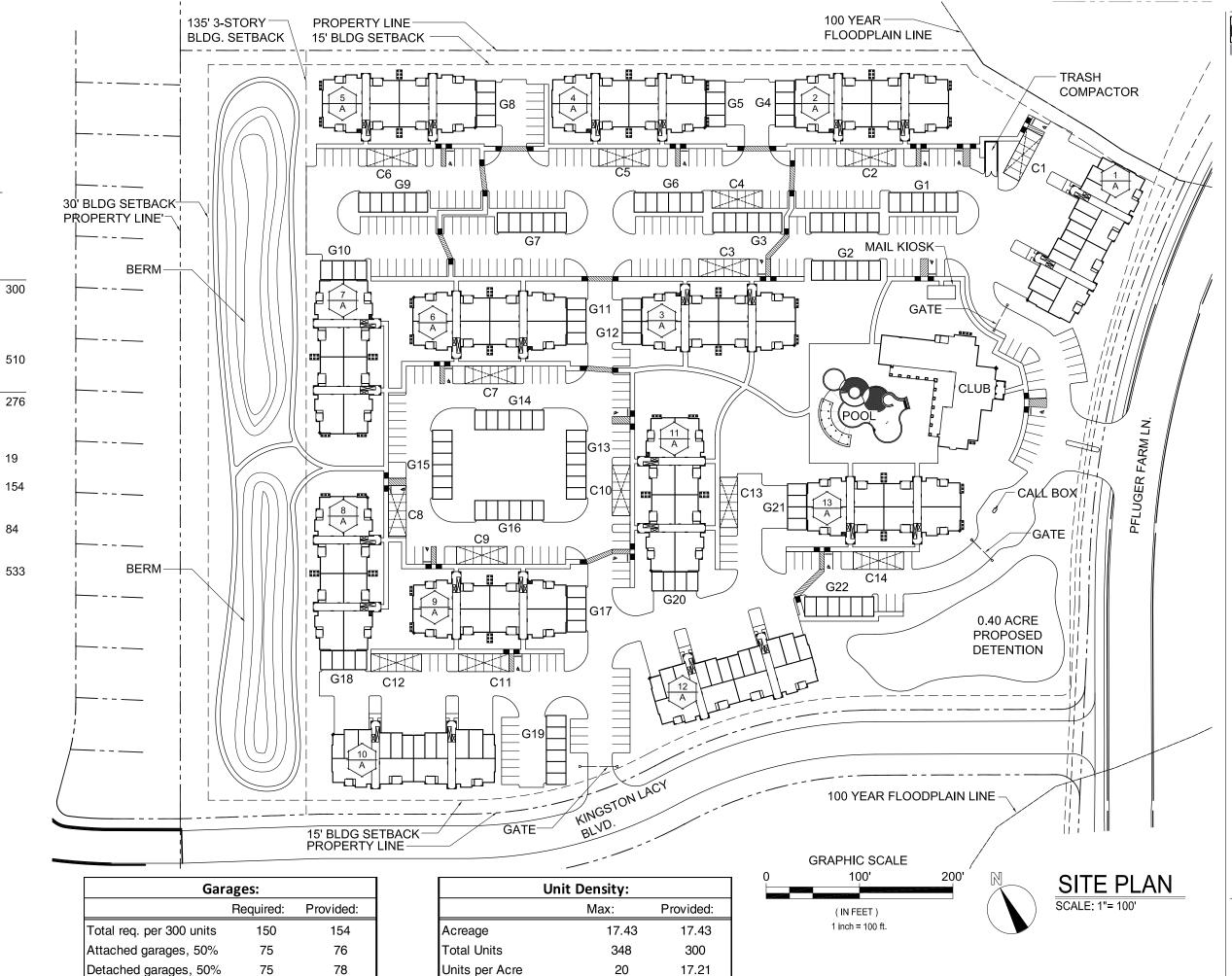




STONE HILL APARTMENTS PFLUGERVILLE, TEXAS

AO.O

COVER
Converted © 2017



SITE DATA

TOTAL ACRES

TOTAL UNITS

UNITS/ACRE

PARKING REQUIRED TOTAL UNITS

TOTAL REQUIRED

PARKING PROVIDED

1.5 PER 1 BRDM

2.5 PER 3+ BDRM

1 GARAGE PER 2 UNITS

TANDEM (44)

ATTACHED (76)

DETACHED (78)

HC (10) VAN (3) CLUBHOUSE

VAN (1)

VAN (1)

1- BUILDING NUMBER

BUILDING TYPE

2 PER 2 BDRM

UNCOVERED

GARAGE

CARPORTS

TOTAL PROVIDED

BUILDING KEY

17.43

300

17.21

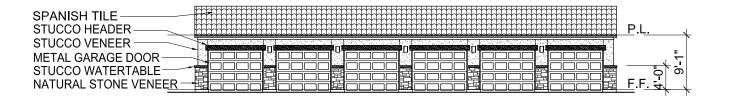
19

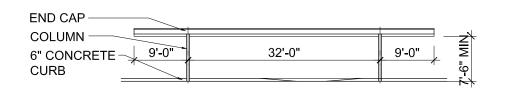
154

84

ARTMENT TEXAS AP, FLUGERVIL STONE

Copyright © 2017





GARAGE ELEVATION

SCALE: 1/16" = 1'-0"

CARPORT ELEVATION

SCALE: 1/16" = 1'-0"



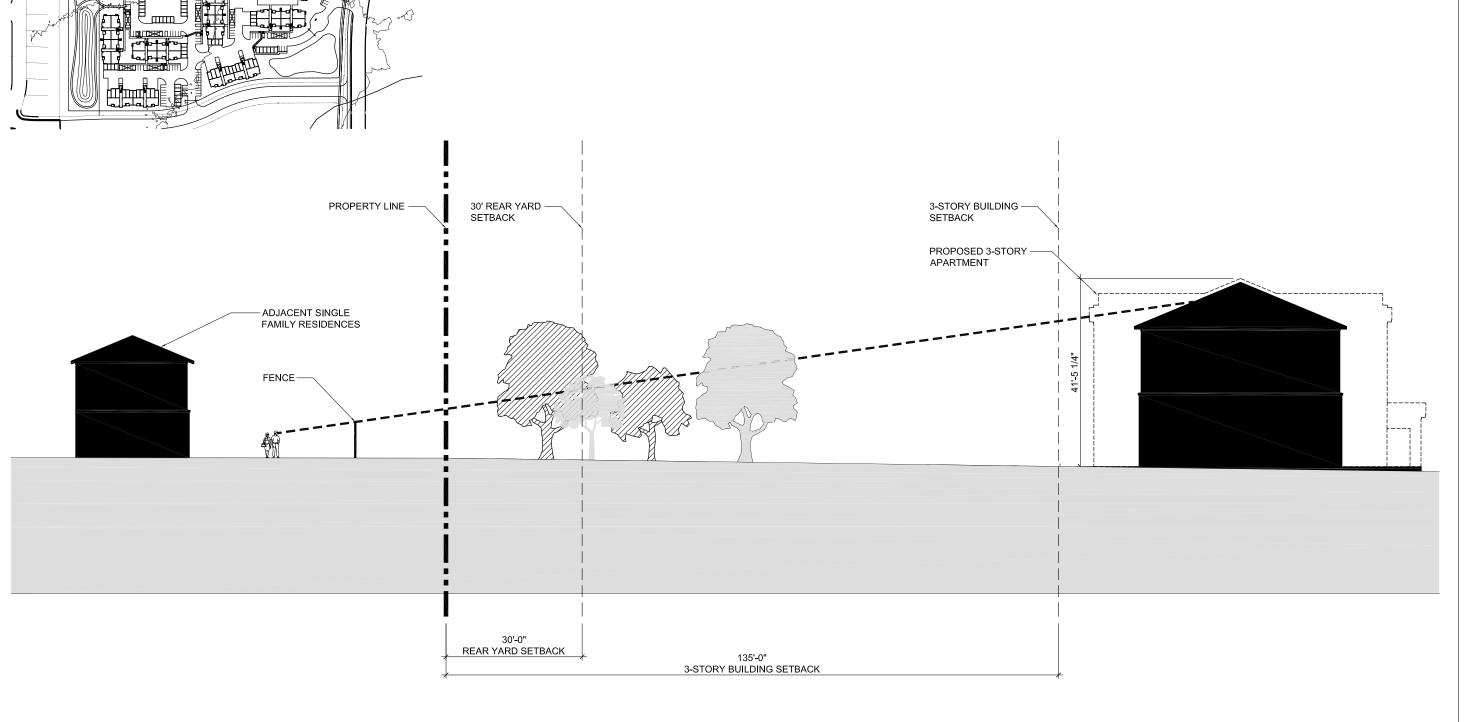
EXTERIOR FINISHES
STUCCO 50%
STONE 50%
TOTAL 100% MASONRY

BUILDING ELEVATION

SCALE: 1/16" = 1'-0"

A2.0 BLDG. ELEV. Copyright © 2017





SITE PLAN SECTION

SCALE: NTS

A3.0
SITE SECTION
Copyright © 2017

APARTMENTS PFLUGERVILLE, ' STONE







CLUBHOUSE AND POOL Pool, trellis and resident amenities




TYPICAL 3 STORY RESIDENTIAL BUILDING Stucco and limestone exterior materials with clay tile roof



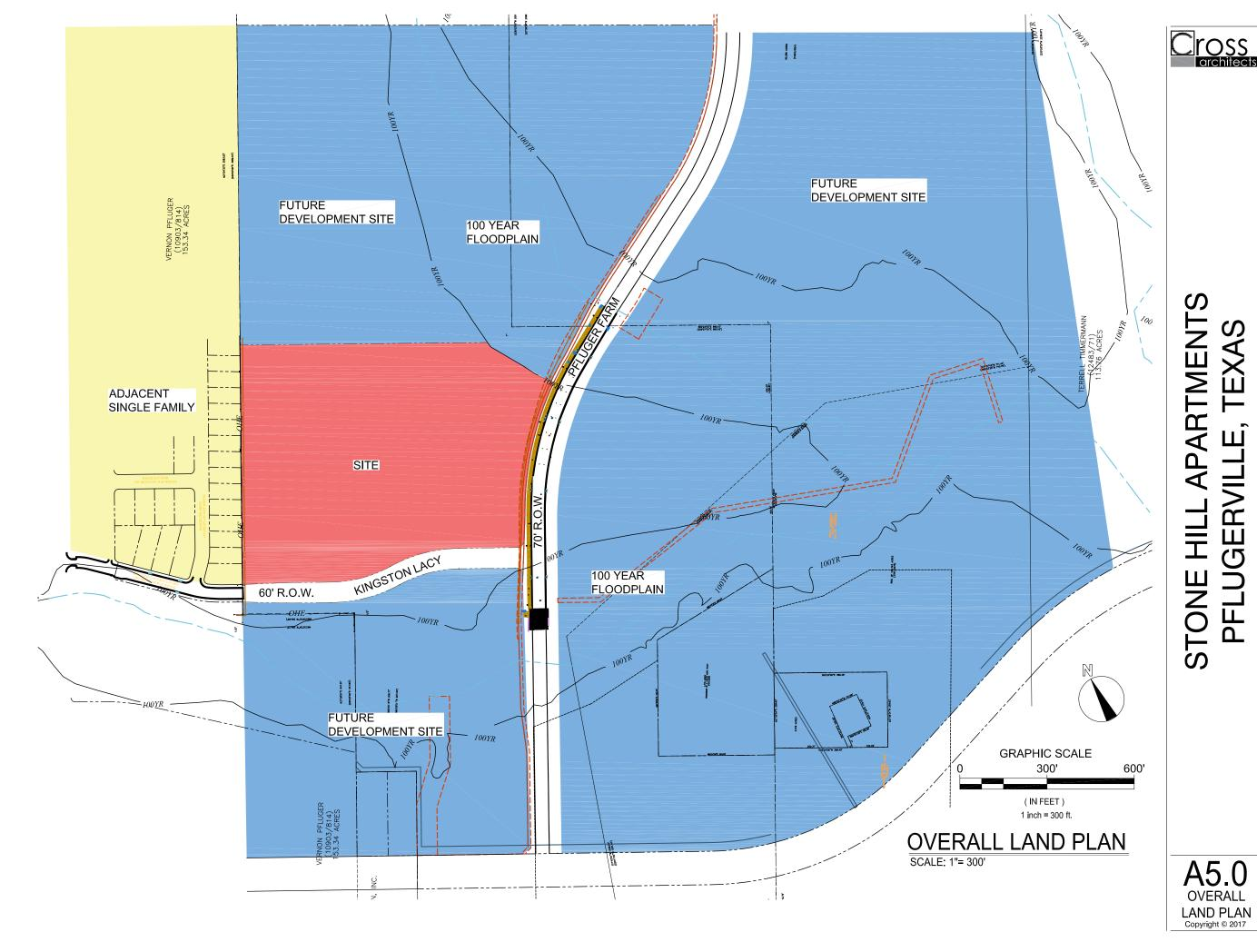
TYPICAL CARPORT 6 car covered carport building, galvanized metal with lighting





TYPICAL DETACHED GARAGE 6 car garage building with tile roof, stucco and stone CLUBHOUSE AND POOL Pool, and resident amenity center including fitness center

A4.0 EXTERIOR MATERIALS Copyright © 2017





S

ARTMENT

AP/

 \equiv

STONE

Copyright © 2017

TEXAS

FLUGERVIL



SITE DA	ГΑ
TOTAL	^ ^

17.43 **TOTAL ACRES** 300 **TOTAL UNITS**

17.21 UNITS/ACRE

PARKING REQUIRED

TOTAL UNITS 300 1.5 PER 1 BRDM 2 PER 2 BDRM 2.5 PER 3+ BDRM 1 GARAGE PER 2 UNITS TOTAL REQUIRED 510

PARKING PROVIDED

UNCOVERED 276 TANDEM (44) HC (10) VAN (3) CLUBHOUSE 19 VAN (1) **GARAGE** 154 ATTACHED (76) DETACHED (78) **CARPORTS** 84 VAN (1)

533

BUILDING KEY

TOTAL PROVIDED





Attached garages, 50% 75 76 75 78 Detached garages, 50%

Unit Density:			
	Max:	Provided:	
Acreage	17.43	17.43	
Total Units	348	300	
Units per Acre	20	17.21	

A6.0