

Parks & Recreation Five-Year Capital Improvement Program (CIP) Budget and Five-Year Tree Capital Improvement Program (CIP) Budget.



Current CIP Projects

Project Name	Estir	mated Budget	Funding Source(s)	Project Status	Completion
1849 Park Phase 1A&B	\$	17,087,682.00	GO Bonds, Utility Funds	Complete	Winter 2018
Stone Hill Park	\$	2,172,500.00	GO Bonds, Parkland	Complete	Summer 2018
Wilbarger Creek Park Phase 1	\$	2,239,100.00	GO Bonds	Construction	Spring 2019
Lake Pflugerville Park Phase 1	\$	3,600,000.00	GO Bonds	PDR	Summer 2019
Gilleland Creek Pool Renovations	\$	833,500.00	Reserve	Complete	Spring 2018
Pfluger Park Playground Replacement	\$	240,000.00	O&M, PCDC	Complete	Summer 2018
Recreation Center Renovation	\$	105,000.00	CO's	Complete	Winter 2019
Recreation & Senior Center Feasibility	\$	100,000.00	CO's	On-Going	Summer 2019
Tota	l Ś	26.377.782.00			

Estimated



Running project list that is a compilation of projects from various Master Plans, Citizen Requests & Council/Commission/Staff identified needs.

 ~ 50 projects estimated to be \$110M+

• Meets the requirements of the Charter & Code of Ordinances

	The rest of the control control	COMMON TARKS	Color with selected from	
	The a a total project is	C COMP. THE PARTY OF THE PARTY	Management with management of the last	
	Najari Nami	-	The second second	
			5433 FV31	Replacement of existing playground equipment as price
-	Playground Replacement Program	225,000		
	Playground Replacement 11 agreem		PY24	Develop hike & bike traits in accordance with the Trail
_	Trail Development (all trails are proposed as 10'	1,120,000	FY20, FY21, FY22, FY23,	
	min, width & concrete, unless noted otherwise)	7-7-	FY24	Master Plan.
-	Others Crest - Grand Ave to Frankly Fare & neighborhood	370,000	LA30	Dependent on construction of trail in Picadilly park; Includes HO
	mmatime			need to obtain escenario
2	Mennig to Brookholow	250,000	FY20	Located in Moken right of way
	100 Maria			
2	Springbrook trail to connect to Heatherwide & Highland Park trail	100,000	FY30	Dependent on construction of trad in Springbrook park & Heathe
				med extension
4	Mountain Creek Tradi-Connect to Walls Strange Study Tradi	150,000	FY20, FY21	trail system connection - existing to existing
1	Spring Trade Connections to Residents and Springbrook Gian Tradi	140,000	N21,N22	Need to determine if City land or HOA
6.	Nature Train	100,000	840	
		- Majake	PY22	Flanning Design & Construction of Nature Trails (Soft Surface & S
3	Immenuel - Pecan Street to Drue Hauen	******		Tracij.
_	The state of the s	210,000	FY23	Land it developed but no sidewalks were built; could be included
	Practice Field Renovations/Improvements	350,000	FY19	future med expansion
-		1,000,000	1119	
1	restage	50,000	-	Improvements to existing parks to create practice space
20	Weils Foine Woose Fact	100,000	Prite	Graphy & Impation Improvements
4		7,500	PY36	Grading & Irrigation Improvements
fa.	Centerings hagets	\$0,000	PV30	Grading & Irrigation Intercomments
56	Security Park	The second second	FY20	Grading & Impation improvements
1	Falcon Prints	50,000	PY26	Grading & Impation Improvements
1	Windermane	30,000	PYDD	Grading & Impation Improvements
la la	Taturased detention point	30,000	FY21	Deluted in Managements
Th.	Royal Points Detention Fond	12,500	FY21	Included in Murchison/Maland Fond Park
11	BUTS Selection	12,500	FY21	or word & origination inches
12	Villages of Hidden Late (2)	10,000	fy22	THE RESEARCH AND THE PROPERTY OF THE PROPERTY
	Park Size (supplement)	12,500	FY22	Grading & Impation Investor
	Park Sign Standardization Project	15,000	200	THE STATE OF THE S
		50,000	Evita man	Grading & Integration Inc.
	Unfaceloned		**************************************	
	Undeveloped Park Study Implementation		PY24	Standardze park signage at 10 parks (selected by staff) of the same signs installed at new Black Lorons
1	(araphan)	3,855,300		the same signs installed at new Black Locust and Pflugers Heights parks.
24	Murchass/Maland Fond	-,415,400	FY20, FY21, FY22, FY23,	country parks.
20	Contigo for need 2 parks	433,700	PY24	
1	AN .	788,000	FY20	Implementation of the Undeveloped Parks Study
-	Gely Lana	221.000	FY20	Sensor according to Underwingsel Parks Study Sensor according to Underwingsel Parks Study
1	Design for rade 3 partie	740.100	FY20	
1	THE WAY SHOW TO	1,354,500	PYZI	Contact for most
	Existing Park Income	325,000	Ports	CONTRACTOR AND ADDRESS OF THE PARTY OF THE P
-	Existing Park Improvements, Refurbishment and Replacement	1,000,000	FY22	Service Associated to Underwinded Parks Stude Service Associated to Underwinded Parks Stude Service Associated to Underwinded Parks Stude Service Students
20	Stort Mantan Food - shade additional			
- 3	Miles Pari - thade address	740,000	FY20, FY21, FY22, FY21,	density according to Underwinged Paris Study
-	Cartery b.		DOL: 1722, FY28,	to Understood Paris
1	Carried Teal Section (1974 March 1997) Carried Teal Section (1974 March 1997) All March 1997 (1997) (1997) (1997) New March 1997 (1997) (1997) (1997)	30,000	PY24	Improvement
	New Recreation Court 100 and pages	\$0,000 15,000	P/26	address to the second s
	OF Serior Case	25,000 35,000	7921	sciences had respections to correctly developed on the for particle
			1221	
	Center to Existing Center		Fy22	indata infrante
	New Recreation Center & Recovations to Existing Center for Service Gentler & Recovations to Existing Center Sealed House Department		FY 30, FY21, FY22, FY24	
		18,000,000	EV30 # 1723, FV30	THE COLUMN TWO IS NOT THE PARTY OF THE PARTY
	Lake Pflogerville - Phase II	18,000,000	FY20, FY21, FY22, FY23,	State of Physics 2-3 backet
	Lake Pflogerville - Philate II 1840 Park - Besthall Lak	18,000,000	FY20, FY21, FY22, FY23, FY34	State of Physics 2-3 backet
	Lake Pflogerville - Philate II 1840 Park - Besthall Lak	18,000,000	FY20, FY21, FY22, FY23, FY34	mode are placed as he had not perfect the mode of the placed as the plac
0	Like Pflugerolle - Phone II 1840 Park - Basebal Sunball Complex Williagor Creek Park -	7,500,000 12,400,000	FY20, FY21, FY22, FY23, FY24 FY24	model have because he had now probe pions recognised to proper the parties proper less Recognised Center including Land and recognitions to depend on a conversion to Sent and recognitions to
	Like Pflugerolle - Phone II 1840 Park - Basebal Sunball Complex Williagor Creek Park -	7,500,000 12,400,000	FY20, FY21, FY22, FY23, FY24 FY24	model have because he had now probe pions recognised to proper the parties proper less Recognised Center including Land and recognitions to depend on a conversion to Sent and recognitions to
	Like Pflugerolle - Phone II 1840 Park - Basebal Sunball Complex Williagor Creek Park -	7,500,000 12,400,000 10,000,000	F720, F721, F722, F723, F724 F724 F726, F721, F722, F723, F726, F721, F722, F723, F726	model are Decision 3-1 bendue interested project to parts passe interested project to passe passe interested passes interested p
0	Liks Physicial Phics II Liks Physicial Phics II Liks Physicial Phics II Liks Physicial Complex Withwart Crest Park Future Phics MAS Parking & Restroom Project One Code Park II Like Physician Philips Like Philips L	7,500,000 12,400,000 12,400,000	F720, F721, F722, F723, F724 F724 F726, F721, F722, F723, F726, F721, F722, F723, F726	and the Decision And the period page. In the Decision of Property and
	List Phageville - Phase B 1849 Part - Baseball Softball Complex Witherper Creek Park Fallure Phases MAS Parking & Restrictor Project Dis Golf Comp	7,500,000 12,400,000 12,400,000	F720, F721, F722, F723, F724 F724 F726, F721, F722, F723, F726, F721, F722, F723, F726	and the Decision And the period page. In the Decision of Property and
	Lists Phagerolle - Phase B Jakis Phagerolle - Phase B Williager Creat Park Future Phases MAS Parking & Restroom Project Dis Golf Course and Showed Addict	7,500,000 12,400,000 12,400,000	F720, F721, F722, F723, F724 F724 F726, F721, F722, F723, F726, F721, F722, F723, F726	and the Decision And the period page. In the Decision of Property and
11 11 11 11 11 11 11 11 11 11 11 11 11	Lists Phagerolle - Phase B Jakis Phagerolle - Phase B Williager Creat Park Future Phases MAS Parking & Restroom Project Dis Golf Course and Showed Addict	7,500,000 12,400,000 12,400,000	F72, F72, F72, F72, F72, F72, F72, F72,	And parties and complete accessibility improvements and parties of Master Plan Matter Plan Implementation of Master Plan
1 1 1 1 1 1 1 1 1 1 1 1 1 1 1 1 1 1 1 1	Unit Physician Complex Unit Physician Complex Unit Physician Complex Unit Physician Complex William Control Fair Faire Phines MA Parkin & Response Project On Coff Control Data State Addition Control Fair William Addition	7,500,000 12,400,000 12,400,000	F72, F72, F72, F72, F72, F72, F72, F72,	And parties and complete accessibility improvements and parties of Master Plan Matter Plan Implementation of Master Plan
11 11 11 11 11 11 11 11 11 11 11 11 11	Unit Physician Complex Unit Physician Complex Unit Physician Complex Unit Physician Complex William Control Fair Faire Phines MA Parkin & Response Project On Coff Control Data State Addition Control Fair William Addition	13,500,000 12,500,000 12,400,000 10,500,000 15,500,000 15,500,000	F72, F72, F72, F72, F72, F72, F72, F72,	And parties and complete accessibility improvements and parties of Master Plan Matter Plan Implementation of Master Plan
1 1 1 1 1 1 1 1 1 1 1 1 1 1 1 1 1 1 1 1	Unit Physician Complex Unit Physician Complex Unit Physician Complex Unit Physician Complex William Control Fair Faire Phines MA Parkin & Response Project On Coff Control Data State Addition Control Fair William Addition	13,500,000 12,500,000 12,400,000 10,500,000 15,500,000 15,500,000	P20, F21, F22, F23, F23, F23, F23, F23, F23, F23	Add parling and complete accessibility improvements and parling and parli
11 12 13 14 15 15 16 17 17 17 18 18 18 18 18 18 18 18 18 18 18 18 18	List Phageville - Phase B SA40 Park - Baseball Softball Complex Williager Great Park Fallare Phases Milliager Great Park Fallare Phases And Fallare Park Fallare Phases May Transit Control May	15,000,000 11,000,000 12,400,000 10,000,000 10,000,000 15,500,000 15,000 15,000 15,000 15,000	P20, F21, F52, F53, F53, F53, F53, F53, F53, F53, F53	Add parling and complete accessibility improvements and parling and parli
11 12 13 14 15 15 16 17 17 17 18 18 18 18 18 18 18 18 18 18 18 18 18	List Phageville - Phase B SA40 Park - Baseball Softball Complex Williager Great Park Fallare Phases Milliager Great Park Fallare Phases And Fallare Park Fallare Phases May Transit Control May	15,000,000 11,000,000 12,400,000 10,000,000 10,000,000 15,500,000 15,000 15,000 15,000 15,000	P20, F21, F52, F53, F53, F53, F53, F53, F53, F53, F53	Add parling and complete accessibility improvements and parling and parli
11 12 13 14 15 15 16 17 17 18 18 18 18 18 18 18 18 18 18 18 18 18	List Phageville - Phase B SA40 Park - Baseball Softball Complex Williager Great Park Fallare Phases Milliager Great Park Fallare Phases And Fallare Park Fallare Phases May Transit Control May	15,000,000 11,000,000 12,400,000 10,000,000 10,000,000 15,500,000 15,000 15,000 15,000 15,000	P20, F21, F52, F53, F53, F53, F53, F53, F53, F53, F53	Add parling and complete accessibility improvements and parling and parli
11 12 13 14 15 15 16 17 17 18 18 18 18 18 18 18 18 18 18 18 18 18	List Phageville - Phase B SA40 Park - Baseball Softball Complex Williager Great Park Fallare Phases Milliager Great Park Fallare Phases And Fallare Park Fallare Phases May Transit Control May	15,000,000 11,000,000 12,400,000 10,000,000 10,000,000 15,500,000 15,000 15,000 15,000 15,000	P20, F21, F52, F53, F53, F53, F53, F53, F53, F53, F53	And parking and competed and parking post to parking post post to parking post post post post parking post post post parking post post post parking post post post post post post post post
11 12 13 14 15 15 16 17 17 18 18 18 18 18 18 18 18 18 18 18 18 18	List Phageville - Phase B SA40 Park - Baseball Softball Complex Williager Great Park Fallare Phases Milliager Great Park Fallare Phases And Fallare Park Fallare Phases May Transit Control May	15,000,000 11,000,000 12,400,000 10,000,000 10,000,000 15,500,000 15,000 15,000 15,000 15,000	P20, F21, F52, F53, F53, F53, F53, F53, F53, F53, F53	And parking and competed and parking post to parking post post to parking post post post post parking post post post parking post post post parking post post post post post post post post
11 12 13 14 15 15 16 17 17 18 18 18 18 18 18 18 18 18 18 18 18 18	Unit Physician Complete Unit Physician Complete Unit Physician Complete Unit Physician Complete Williague Creat Part Faller Phases MAC Parking & Servicion Project One Coff Complete Part Shower Addition Confederate Addition	15,000,000 11,000,000 12,400,000 10,000,000 10,000,000 15,500,000 15,000 15,000 15,000 15,000	P20, F21, F52, F53, F53, F53, F53, F53, F53, F53, F53	And parties and complete accessibility improvements and parties of Master Plan Matter Plan Implementation of Master Plan



FY19 Priority Project List \$1,250,000

FY20 Parks & Recreation Commission Recommended Park Projects

These projects are the Parks & Recreation Commission's Priority Projects for funding for FY20.

Project Rank	Rank of sub-	Project Name	Project Cost	Recommended Year of Implementation	Notes
_	projects				Dealers and of eviting above and accions at a
1		Playground Replacement Program	225,000	FY20	Replacement of existing playground equipment as
					prioritezed by staff.
	1	Creekside Park	75,000	FY20	replace existing playscape
	2	Cambridge Heights	75,000	FY20	replace existing playscape
	3	Old town Park	75,000	FY20	replace existing playscape
2		Trail Development (10' min. width, concrete, unless noted	250,000	FY19, FY20, FY21,	Develop hike & bike trails in accordance with the Trails
		otherwise)		FY22,FY23	Master Plan.
	1	Gilleland Creek- Grand Ave to Picadilly Park & neighborhood	250,000	FY 21	
		connections-Design & Grant matching only			30% Design Development Plans and matching funds for CAMPO grant
3		Practice Field Renovations/Improvements	350,000	FY20	
					Improvements to existing parks to create practice spaces.
	1	Heritage	50,000	FY20	Grading & Irrigation Improvements
	2a	Wells Point	100,000	FY20	Grading & Irrigation Improvements
	2b	Moose Park	7,500	FY20	Grading & Irrigation Improvements
	4	Cambridge Heights	50,000	FY20	Grading & Irrigation Improvements
	5a	Swenson Pond	50,000	FY20	Grading & Irrigation Improvements
	5b	Geneva's Park	10,000	FY20	Grading & Irrigation Improvements
	7	Falcon Pointe	20,000	FY21	Included in Murchison/Mallard Pond Park
	8	Windermere	12,500	FY21	Grading & Irrigation Improvements
	9a	Katymead detention pond	12,500	FY21	Next to HOA/neighborhood
	9b	Royal Pointe Detention Pond	10,000	FY21	Grading & Irrigation Improvements
	11	Saxony detention pond	12,500	FY22	Next to HOA/neighborhood
	12	Villages of Hidden Lake (2)	15,000	FY22	Grading & Irrigation Improvements
4		Park Sign Standardization	50,000	FY20	Standardize park signage at 7-10 parks (selected by Staff)
					with the same signs installed at new Black Locust and
					Pflugerville Heights parks.
5		Undeveloped Park Study Implementation	225,000	FY19	Implementation of the Undeveloped Parks Study
	1	Design for next two (2) parks.	225.000	FY19	design for two (2) projects
		Total	1 100 000		

Total 1,100,000

These projects are the Parks & Recreation Commission's Priority Projects for GO Bond Funding if there is an election called for FY18 or early FY19.

1	New Recreation Center & Renovations to Existing Center	18,000,000	FY19, FY20, FY21,	New Recreation Center including Land and renovations to
	for Senior Center or Combined New Facility		FY22,FY23	existing facility for conversion to Senior Center. Cost
				depends on amenities.
2	Lake Pflugerville - Phase II	12,400,000	FY19, FY20, FY21,	Implementation of Master Plan
			FY22,FY23	
3	1849 Park - Baseball & Softball Complex	7,000,000	FY19, FY20, FY21,	Implementation according to Master Plan.
			FY22,FY23	
	Total	37,400,000		

This project list was established and recommended by the Parks & Recreation Commission at its March 2018 Regular Meeting.

printed on: 3/28/2018





CITY OF PFLUGERVILLE - PLAYGROUND INVENTORY

Existing & Proposed

Current Inventory							
					*		
PARK NAME	ADDRESS	YEAR INSTALLED	AGE	Size	Approximate Replacement Cost	NOTES	
Moose Park	1218 West Settlers Valley Drive	1994	25	Medium	\$75,000.00	COMPLETED (partial replacement)	
Creekside Park	418 Settlers Valley Drive	1998	21	Small	\$42,000.00	20% of cost is new playground border. High Priority	
Bohls Park	200 Immanuel Road	2001	18	Small	\$75,000.00	COMPLETED	
Geneva's Park	1622 Royal Ascot Drive	2001	18	Small	\$42,000.00	COMPLETED (partial replacement)	
Cambridge Heights Park	17500 Marfa Lights Trail	2003	16	Small	\$42,000.00	20% of cost is new playground border.	
Hanging Rock Park	2004 Hayfield Square	2003	16	Small	\$35,000.00		
Mountain Creek Park	10th Street & Ambrose	2003	16	Small	\$42,000.00	20% of cost is new playground border.	
Secluded Willow Park	1701 Secluded Willow Cove	2003	16	Small	\$35,000.00		
Wuthrich Park	99 Mountain View Drive	2003	16	Medium	\$75,000.00		
Gilleland Creek Park	700 Railroad Avenue	2004	15	Medium	\$75,000.00		
Heritage Park	901 Old Austin Hutto Road	2004	15	Medium	\$75,000.00		
Mallard Pond Park	19500 Mallard Pond Trail	2004	15	Small	\$35,000.00		
Royal Pointe Park	18712 Candace Loop	2004	15	Medium	\$90,000.00	20% of cost is new playground border.	
Old Town Park	200 West Hoopes Avenue	2005	14	Small	\$42,000.00	20% of cost is new playground border. High Priority	
Central Park	Falcon Pointe Blvd	2007	12	Medium	\$75,000.00		
Cambridge Estates Linear Park	Windsor Hill Dr	2008	11	Small	\$35,000.00		
Falcon Point Splash Park	1813 Tranquility Lane	2009	10	Small	\$35,000.00		
Lake Pflugerville Park	18216 Weiss Lane	2010	9	Large	\$100,000.00		
Cambridge Heights Zola Park	17401 Zola Lane	2012	7	Small	\$42,000.00	20% of cost is new playground border.	
Black Locust Park	608 West Black Locust	2015	4	Medium	\$75,000.00		
Pflugerville Heights Park	18301 Stevie Ray Dr	2015	4	Medium	\$75,000.00		
Windermere Park	16800 Gower Street	2015	4	Medium	\$75,000.00		
North Park	1407 Suzi Land	2017	2	Small	\$42,000.00	shade added 2017	
1849 Park Multi-Purpose Practice	16430 Cameron Rd	2018	2018	Medium	\$100,000.00	COMPLETED	
1849 Park Football	16430 Cameron Rd	2018	2018	Medium	\$100,000.00	COMPLETED	
Pfluger Park	515 City Park Road	2018	1	Large	\$200,000.00	COMPLETED	
Stone Hill Park	1124 Town Center Dr	2018	1	Medium	\$125,000.00	COMPLETED	
		Average Age	171.64	Projected Cost	\$1,617,000.00		



PFLUGERVILLE

Gilleland Creek
Trail Gap
Picadilly Park





 Irrigation and turf improvements proposed to make spaces better and more usable for practices

High Priority need for all Youth Sports Leagues



Standardized Park Signage:

- Allows park users to correctly identify their location
- Provides a unified standard to visually identify parks as City operated & maintained parks
- Furthers the City of Pflugerville identity and brand







Undeveloped Park Implementation





FY19 Bond Priority Project List \$35,400,000

FY19 Parks & Recreation Commission Recommended Park Projects

These projects are the Parks & Recreation Commission's Priority Projects for funding for FY19.

		These projects are the Parks & Re			
Project Rank	Rank of sub- projects	Project Name	Project Cost	Recommended Year of Implementation	Notes
1		Trail Development (all trails are proposed as 10'		FY19	Develop hike & bike trails in accordance with the Trails
		min. width & concrete, unless noted otherwise)			Master Plan.
	1	Gilleland Creek - Grand Ave to Picadilly Park & neighborhood	250,000	FY19	
		connections - Design and Grant Match Only			30% Design Development Plans and matching funds for CAMPO Grant.
2		Playground Replacement Program	225,000	FY19, FY20, FY21,	Annual expenditure for replacement of existing playscapes.
				FY22,FY23	Subsequent years after FY19 will be reduced to \$150k per
				,	year for two (2) replacments.
	1	Moose Park	75,000	FY19	replace existing playscape
	2	Creekside Park	75,000	FY19	replace existing playscape
	3	Bohls Park	75,000	FY19	replace existing playscape
3		Splash Pad in Stone Hill Park	200,000	FY19	Construction of the planned Splash Pad that was removed
					for budget reasons.
4		Practice Field Renovations/Improvements	350,000	FY19	
					Improvements to existing parks to create practice spaces.
	1	Heritage	50,000	FY19	Grading & Irrigation Improvements
	2a	Wells Point	100,000	FY19	Grading & Irrigation Improvements
	2b	Moose Park	7,500	FY19	Grading & Irrigation Improvements
	4	Cambridge Heights	50,000	FY19	Grading & Irrigation Improvements
	5a	Swenson Pond	50,000	FY19	Grading & Irrigation Improvements
	5b	Geneva's Park	10,000	FY19	Grading & Irrigation Improvements
	7	Falcon Pointe	20,000	FY19	Included in Murchison/Mallard Pond Park
	8	Windermere	12,500	FY19	Grading & Irrigation Improvements
	9a	Katymead detention pond	12,500	FY19	Next to HOA/neighborhood
	9b	Royal Pointe Detention Pond	10,000	FY19	Grading & Irrigation Improvements
	11	Saxony detention pond	12,500	FY19	Next to HOA/neighborhood
	12	Villages of Hidden Lake (2)	15,000	FY19	Grading & Irrigation Improvements
5		Undeveloped Park Study Implementation	225,000	FY19	Implementation of the Undeveloped Parks Study
	1	Design for next two (2) parks.	225,000	FY19	design for two (2) projects
		T-1-1	1 250 000		

Total		250.0	

These projects are the Parks & Recreation Commission's Priority Projects for GO Bond Funding if there is an election called for FY18 or early FY19.

-	No. 2 and a Control of the Control o		45 000 000	FIMA FIMA FIMA	N P C C C C C C C C C C C C C C C C C C
1		New Recreation Center & Renovations to Existing Center	16,000,000	FY19, FY20, FY21,	New Recreation Center including Land and renovations to
		for Senior Center or Combined New Facility		FY22,FY23	existing facility for conversion to Senior Center. Cost
					depends on amenities.
2		Lake Pflugerville - Phase II	12,400,000	FY19, FY20, FY21,	Implementation of Master Plan
				FY22,FY23	
3		1849 Park - Baseball & Softball Complex	7,000,000	FY19, FY20, FY21,	Implementation according to Master Plan.
				FY22,FY23	
		Total	35,400,000		

This project list was established and recommended by the Parks & Recreation Commission at its March 2018 Regular Meeting.

printed on: 3/28/2018



Recommended Future Bond Projects

Recreation & Senior Center: \$18M estimate
 *Estimate does not include land acquisition

Lake Pflugerville Phase II: \$12.4M estimate

1849 Park – Baseball and Softball: \$7M estimate



5 Year Tree CIP

Parks & Recreation Commission FY '19 Five-Year Tree CIP List

- 1. Identify locations for tree plantings in parks and along trails.
 - As new parks get built, trees will be installed as part of the landscape plan (funds secured thru project).
 - b. Identify parks with lowest canopy cover or areas where trees are most needed.
 - c. Choose parks/trails/streets with existing irrigation systems to tie into.

Action: Host three (3) tree plantings per year including Arbor Day.

Add on to irrigation systems where it can aid in the watering of new trees.Staff recommended priority project list that will begin in FY '19 as funds are identified:

Irrigation Installations for Celebration Groves, Annual & Arbor Day Plantings						
		Cost				
Park	Area	Estimate	Notes			
Pfluger Park	Near end of Sophie Court.	\$7,500.00	Provide barriers between park and neighbors.			
TBD	TBD	\$5,000.00	Annual Tree Plantings			
	subtotal	\$12,500.00				

Total Irrigation Estimate \$12,500.00

- Identification of pest related and other tree diseases in our parks and trails, to include training of park staff in spotting these problems. Possible hiring of consultant (Pflugerville's past Urban Forester) to help with training.
 - First priority should be staff training (or outsource) to identify tree risks (hazards) in parks/trails/city bldgs. (ISA Tree Risk Assessment Qualification) – this would produce funding needs for priority pruning & removals
 - Allocate funds to hire, or train existing staff as ISA certified arborist (or retain consultant arborist for certain projects)
- 4. Advocate for landscape/streetscape improvements to be part of all roadwayprojects.
 - a. 2%-4% of the project budget should be allocated to landscape/streetscape.
 - All projects should be designed to accommodate landscape/streetscape (sleeves, utilities, etc.)
- Request funding for a tree planting project along medians & ROW for the following locations:
 - a. Pflugerville Parkway medians and ROW
 - Weiss Lane medians between Pflugerville Parkway and Hidden Lake Crossing and/or all the way up to Kelly Lane.





5-Year Capital Improvement Program (2020-2024)



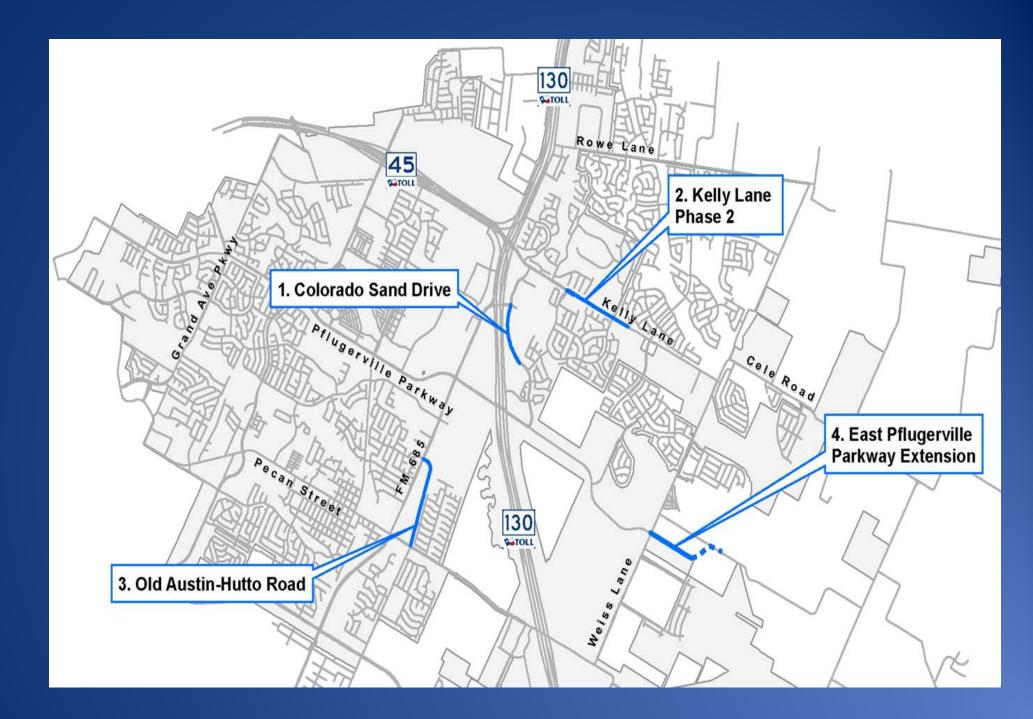
Capital Improvements Project Funding

- ☐ Certificates of Obligation (CO)
- ☐ General Obligation (GO)
- ☐ Utility Fund (UF)
- □ Developer-Funded
- ☐ Tax Increment Reinvestment Zone (TIRZ)
- ☐ Community General Fund (GF)
- Development Block Grant (CDBG)
- ☐ Capital Area Metropolitan Organization (CAMPO)
- ☐ Clean Water State Revolving Fund (CWSRF)
- Economically Distressed Areas Program (EDAP)
- ☐ Private Public Partnership (P3)



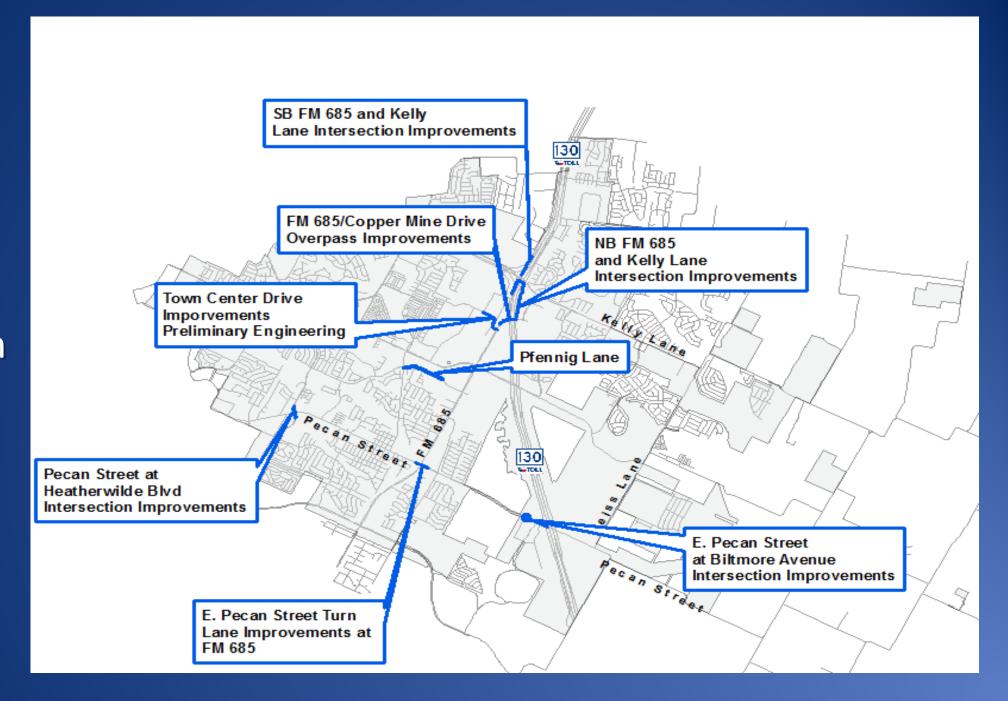


2018 GO Bond Projects



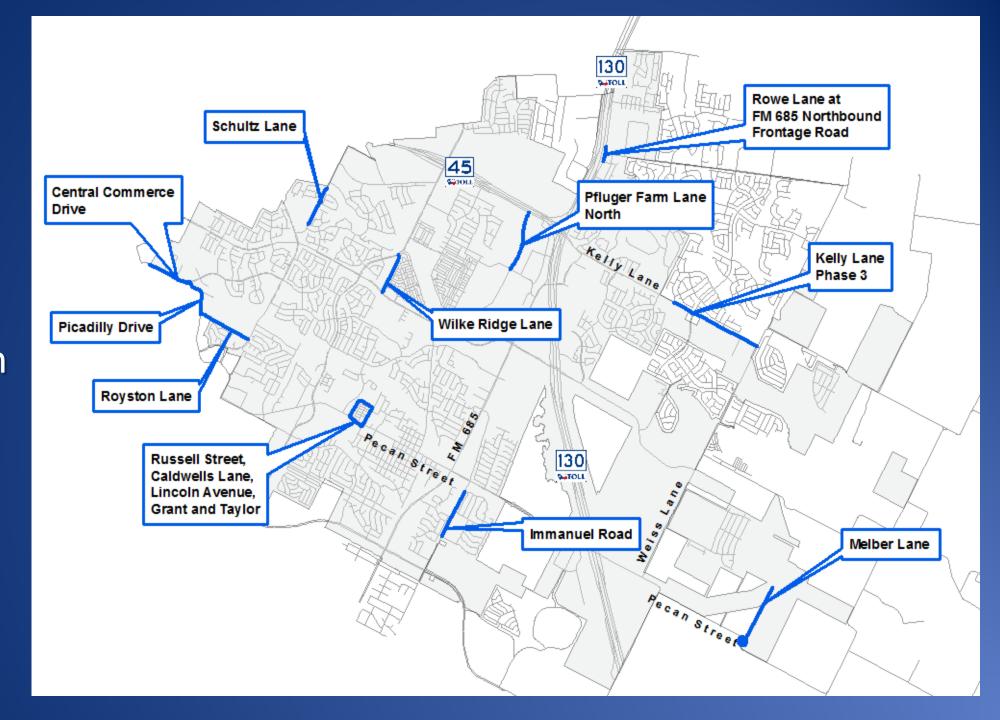


Funded
Transportation
Projects





Funded
Transportation
Projects





Transportation Funding Summary

	Funded	
Table 1	Funded Transportation Projects	\$34.58M
Table 2	Funded Transportation Planning and Analysis	\$850K
	Total	\$35.43M

	Unfunded	
Table 3	Transportation Planning and Analysis	\$2.48M
Table 4	Unfunded Transportation Projects	\$84.29M
Table 5	Unfunded Traffic Signal Improvements	\$1.1M
	Total	\$87.84M

5-Year CIP Transportation Total: \$123.27M



Facility Projects



	Table 6 – Facilities							
Project Name	Project Description	Potential Funding Source	Total Cost Estimate	Design/ Construct				
City Hall Land Acquisition (Downtown), if necessary	Purchase land / preliminary design to accommodate City Hall Complex	TBD	\$1M	2020				
City Hall Needs Assessment Implementation (Downtown)	Design and Construct a new 63,000 sf City Hall Complex	TBD	\$33M	2020/2021				
Public Works Master Plan	Develop a Public Works Facility Master Plan	Utility Fund	\$50K	TBD				
Parks Master Plan including operational facilities	Develop a Parks Facility Master Plan	TBD	\$100K	TBD				
Justice Center Expansion	Expand existing justice center to a 50,000 sf facility	TBD	\$37M	TBD				
	Total Facilities		\$71.15M					







Water and Wastewater Utility Projects

- Current data based on 2013 Water and Wastewater Master Plan
- Previous projects 2019-2023 under review with Proposed 2020-2024 CIP
- Status Water and Wastewater Master Plans Target summer 2019





Water Projects

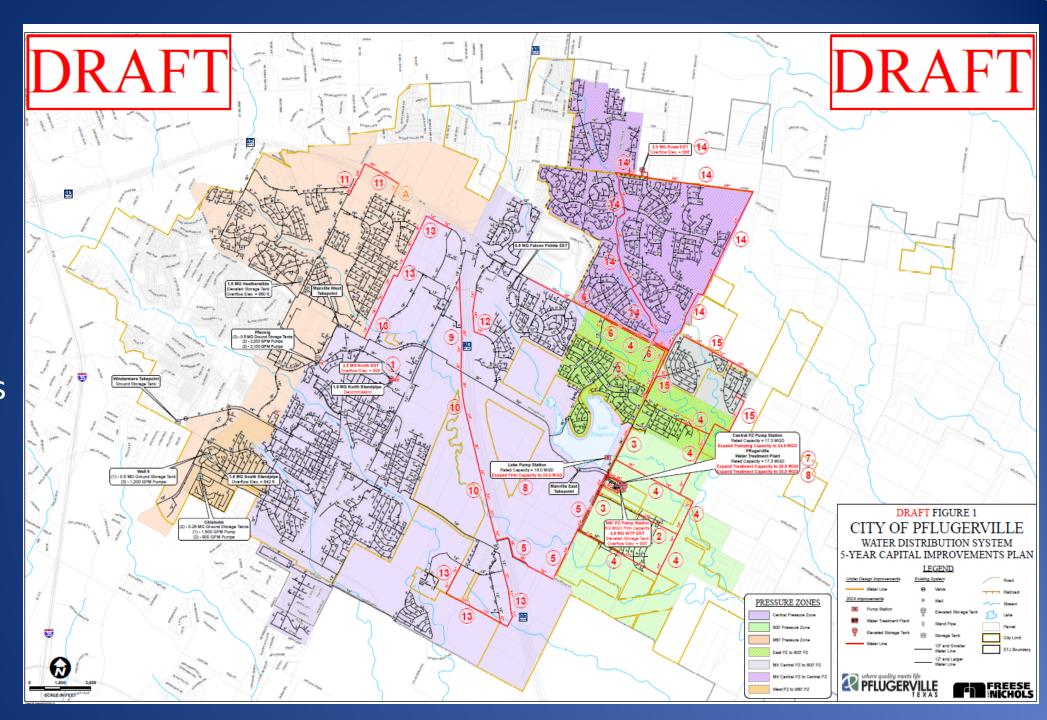
Project Categories

- System Strength and Reliability
- Storage
- Distribution
- Miscellaneous System Improvements

Table 7 – Water Utility Projects								
Project Name	Project Description	Funding Source	Total Cost Estimate	Design/ Construct				
System Strength and Reliability								
Pump Station at Water Treatment Plant	Build pump station at Water Treatment Plant to Support the 800' Pressure Plane	Utility Fund	\$2,652,250	2021/2022				
River Intake Relocation	Relocate 150 feet of Intake Piping to a Deeper location in the Colorado River for Increased Intake Capacity	Utility Fund	\$1,443,610	2023/2024				
	Total		\$4,095,860					
Storage								
Elevated Storage Tank for 800' Pressure Plane	Construct an Elevated Storage to serve customers in the 800' Pressure Plane	Utility Fund	\$5,304,500	2021/2022				
	Total		\$5,304,500					
Distribution								
West SH 45 Water Extension and Interconnect	Bore 900 Linear Feet of 16" Water Line Under SH 45 to provide water service to properties north and east of SH 45 and SH 130	Utility Fund	\$899,602	2019/2020				
South Weiss Transmission Main from Pleasanton Parkway to SH 130	Install a 24-inch transmission main along Weiss Lane from the Pleasanton Parkway to E. Pecan Street and a 16-inch main along Pecan to SH 130	Utility Fund	\$3,765,680	2019/2020				
Oxford Transmission Main Extension	Install 16-inch transmission main extension bore from Dessau Road to Oxford Drive	Utility Fund	\$706,580	2021/2022				
	Total		\$5,371,862					
Miscellaneous System	Improvements							
Water Master Plan Update	Perform Strategic Planning Efforts to update the Water Master Plan	Utility Fund	\$200,000	2019				
Manville Water Line (MUD 5 Agreement)	Reimbursement to Manville for installation of 12" Water Line per NTCMUD #5 agreement	Utility Fund	\$1,000,000	2019				
Impact Fee and CIP Update	Perform Strategic Planning Efforts to Update the Impact Fees and CIP	Utility Fund	\$140,000	2019				
Pecan Street/ Parkway Drive Interconnect	Bore a 12" interconnection under Pecan Street for connection to system acquired from Austin	Utility Fund	\$401,700	2020/2021				



Draft 5-Year Water Projects





Wastewater Projects

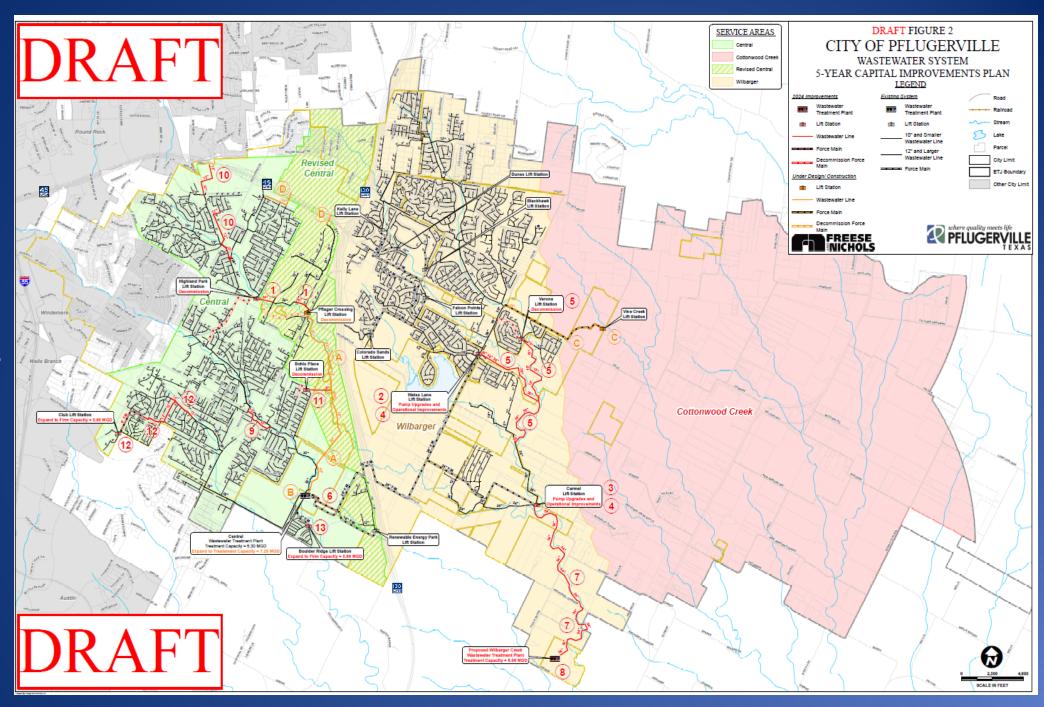
Project Categories

- Capacity Expansion
- Removal of lift stations from collection system
- Development-driven improvements

Table 8 – Wastewater Utility Projects							
Project Name	Project Description	Funding Source	Total Cost Estimate	Design/ Construct			
Capacity Expansion							
Central WWTP Expansion Phase 1	Construct new components of 10 MGD plant	Utility Fund	\$48,216,360	2017/2019			
New Sweden Package Treatment Plant	Install a 0.475 MGD package treatment plant	Utility Fund	\$13,674,280	TBD			
Central WWTP Expansion Phase 2	Rehabilitate and convert existing portions of plant	Utility Fund	\$11,171,380	2020/2021			
110.01.11.0	Total		\$73,062,020				
Lift Station Remova	72 78 10 10 10						
Decommission Pfluger Lane (Pflugerville Parkway) Lift Station	Removal of existing lift station	Utility Fund	\$185,400	2020/2021			
Decommission Highland Park Lift Station	Removal of existing lift station	Utility Fund	\$185,400	2020/2021			
	Total		\$370,800				
Development-Driver	1 Improvements						
Wastewater Master Plan Update	Perform Strategic Planning Efforts to update the Wastewater Master Plan	Utility Fund	\$180,000	2018/2019			
SH 45/SH 130 Tunnels and Connector	Extend Service Area to the North of SH 45	Utility Fund	\$2,970,520	2019/2020			
West SH 130 Interceptor Phase 1 & 2	Install wastewater interceptor from wastewater treatment plant to the northwest corner of Pflugerville Parkway and FM 685	Utility Fund	\$16,480,000	2019/2020			
Impact Fee and CIP Update	Perform Strategic Planning Efforts to Update the Impact Fees and CIP	Utility Fund	\$1,000	2019/2019			



Draft 5-Year Wastewater Projects





Reclaimed Water Projects*

Table 9 – Reclaimed Water Projects							
Project Name	Project Description	Total Cost Estimate	Design/ Construct				
Reclaimed Water Pumping and Storage	Construct pumps and storage for system and one million gallon storage	\$5,634,100	2020/2021				
Segment 1 Distribution Line	Construct a 20" re-use main from WWTP to SH 130	\$2,325,740	2020/2021				
Segment 2 Distribution Line	Construct a 16"/12" re-use main to East Cameron Road	\$2,312,350	2020/2021				
	Total Reclaimed Water	\$10,272,190					

*Updates depend on water master plan



The Planning and Zoning Commission recommended approval of the draft 5-Year CIP Plan at the May 6, 2019 meeting



Next Steps

Develop

- Draft Water and Wastewater 5-Year CIP
- Rehabilitation CIP
- Draft Water and Wastewater Master Plan Reports
- Draft Water Impact Fees
- Draft Wastewater Impact Fees

Finalize

- Water Master Plan
- Wastewater Master Plan
- Water and Wastewater Impact Fees